

AGM Range Longhaul Surface Pumps

- Rugged, high capacity pumps with heavy duty bearing housings
- Stainless steel wear resistant rotor with hard chrome plating and stainless steel shaft for corrosion-free long life
- The Longhaul's high efficiency means low running costs
- Simple construction works within a forgiving range of tolerances, maintaining reliability, performance and efficiency
- Strength to withstand high heads and long pumping hours decade after decade
- Control the flow and speed of your pump by simply changing the pulley size

Choose your drive:

Diesel:

The low-revs pumping capacity of the Longhaul will deliver maximum water for least fuel

Petrol:

Throttle out for more water. Throttle in for lower speed and lower volume. It is that simple

Bareshaft:

The straightforward pulley drive lets you attach to whatever drive you have available

Electric:

Value out of your power bill. Longhaul will push water even when turning slowly - an advantage for those with fluctuating power supply

Features & Benefits

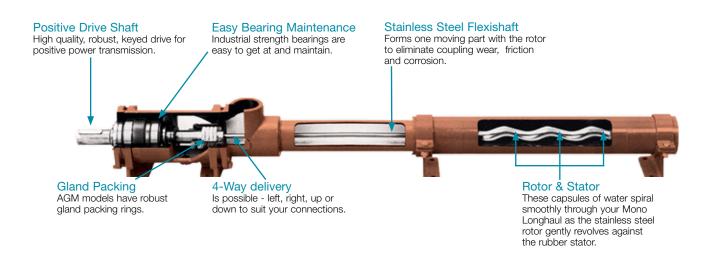
Capacity 0.33 to 14 lps


Heads up to 300 m

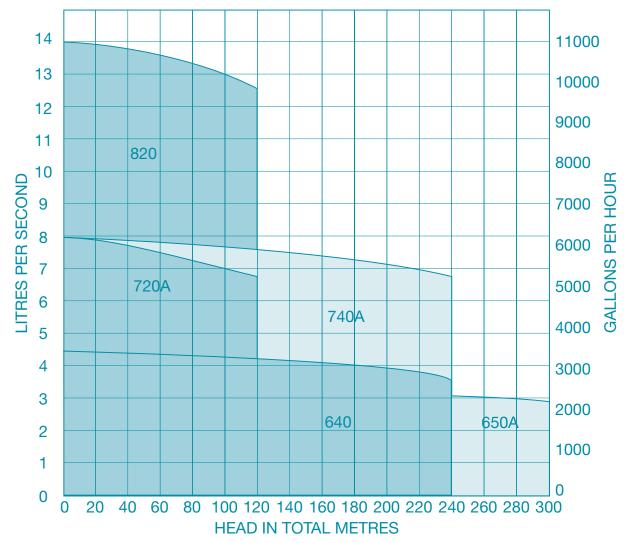
Typical applications include:

- Tank filling
- Stock watering
- Sprinklers
- Long distance water transfer















Electric