

ASP Range Surface Pump

- Stainless steel wear resistant rotor with hard chrome plating and stainless steel shaft for corrosion-free long life
- Titanium Tuff Flexishaft® for improved strength, corrosion resistance and a shorter pump
- The Mono ASP has excellent self priming and suction capabilities
- Energy saving efficient pump design. The Mono ASP Motorotor® gets the most out of any power bill

Features

- Sand, Silt Tolerant
- Easy Priming
- Long Delivery
- · Consistent Flow vs Head
- Shallow Wells

Applications include:

- Tank Filling
- Stock Watering
- Dam Water
- Creek Water
- Shallow Wells

Complete Packaged Systems:

Diesel:

Available with either Yanmar or Kubota diesel motors.

Petrol:

Honda petrol motor.

Electric:

240V / 480V - 1 phase 415V - 3 Phase

Package Includes:

- Pump
- Motor
- Clutch
- Belt & Pulleys
- Galvanised Base
- Safety Guard

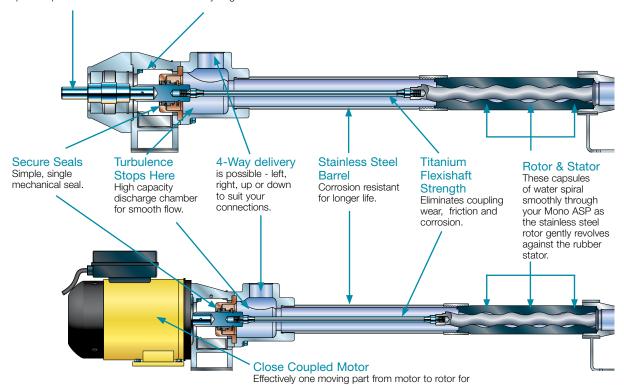


Positive Drive Shaft

High quality, robust, keyed drive for positive power transmission.

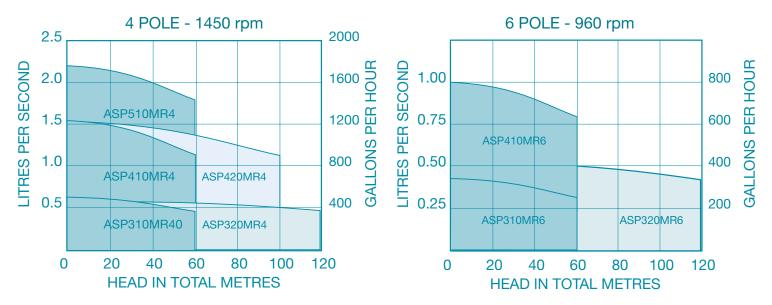
Bearing Housing

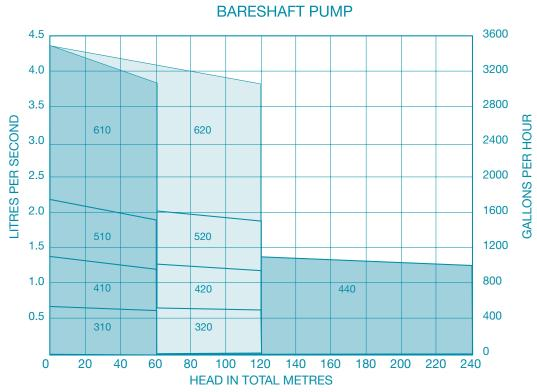
Industrial strength bearings are easy to get at and maintain.



maximum energy efficiency, strength and simplicity.

Performance Data





TITANIUM TUFF